

# **LED Flood Light | SP**





Built-in sensor

# Advantages

- High efficiency, 220lm/w available.
- Beam angle 120°
- Integrated die-casting aluminum housing, elegant appearance
- Good heat dissipation, long lifespan
- Tempered glass, surface coating process, excellent corrosion-proof
- IP65



## **Shenzhen ERS Technology**

Factory Add: C209, Baohuasen International Center, Qianjin Second
Road, Xixiang Town, Bao'an District, Shenzhen, China
Warehouse Add: 25 Meriton Place, Clayton South, VIC 3169

**Tel:** 048 470 3010

















#### **APPLICATION**

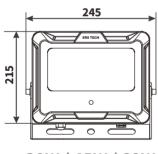
- Billboard
- Road
- Tunnel
- Bridge and culvert
- Square
- Building



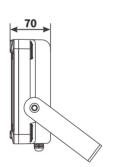


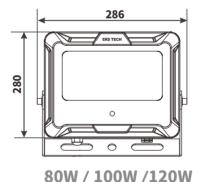


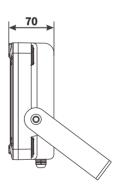
#### **DISTANCE**



30W / 45W / 60W







## **Shenzhen ERS Technology**

Factory Add: C209, Baohuasen International Center, Qianjin Second Road, Xixiang Town, Bao'an District, Shenzhen, China Warehouse Add: 25 Meriton Place, Clayton South, VIC 3169

**Tel:** 048 470 3010

















#### **SPECIFICATIONS**

Item No.	ERS-F45W-SP			
Power	45W			
Efficiency	220lm/w			
Lumen	9900lm			
Input Voltage	AC220-240V,50Hz			
ССТ	4000K, 5000K, 6500K			
IP Rating	IP 65			
Beam Angle	120°			
Power Factor	>0.9			
CRI	Ra>80			
LED Type	SMD 2835			
Driver	ERS driver			
Sensor	Daylight & Microwave Motion Sensor			
Dimmable	Programmable dimming			
Material	AL			
Power Supply Efficiency	>94%			
Product Size(mm)	245X215X70			

## **Shenzhen ERS Technology**

Factory Add: C209, Baohuasen International Center, Qianjin Second Road, Xixiang Town, Bao'an District, Shenzhen, China Warehouse Add: 25 Meriton Place, Clayton South, VIC 3169

**Tel:** 048 470 3010











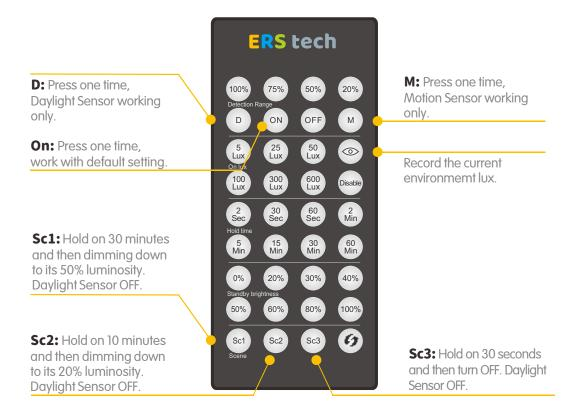






#### REMOTE CONTROLLER

Factory setting: When turn on the Flood light, sensor function is closed; if you need to open the sensor, please use our remote controller as below. Sensor default setting: daylight (OFF), motion(2 seconds), hold time (2 seconds), standby brightness 0%.



# Shenzhen ERS Technology Factory Add: C209, Baohuasen International Center, Qianjin Second

Road, Xixiang Town, Bao'an District, Shenzhen, China **Warehouse Add:** 25 Meriton Place, Clayton South, VIC 3169

**Tel:** 048 470 3010

















#### FUNCTION DEMO-ON/OFF CONTROL



With insufficient daylight, when motion detected.light remains OFF.



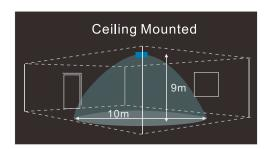
With insufficient daylight, when motion detected.light ON.



After the last detection and the present hold time elapsed.light OFF.

#### **SENSOR SPECIFICATION**

#### **Detection Patterns**





#### Technical data

12VDC ± 2v		
<1W		
-20°C ~ +60°C		
100%/75%/50%/20%		
2Sec/30Sec/60Sec/2Min/5Min/15Min/30Min/60Min		
5Lux/25Lux/50Lux/100Lux/300Lux/600Lux/Disable		
< lmW		
5.8GHz ± 75MHz		
Max.9m(ceiling mounted)		
Diameter 10m (ceiling mounted)		
Built-in		

Note: Sensor setting please refer to remote control

### **Shenzhen ERS Technology**

Factory Add: C209, Baohuasen International Center, Qianjin Second Road, Xixiang Town, Bao'an District, Shenzhen, China Warehouse Add: 25 Meriton Place, Clayton South, VIC 3169

**Tel:** 048 470 3010









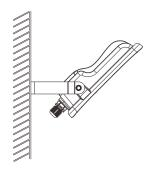


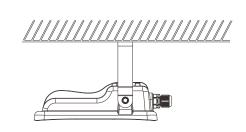


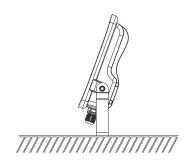




#### **INSTALLATION**







- 1. Fix the bracket on the wall by screws.
- 2. Adjust the lamp body to proper orientation.
- 3. Fix the srews that connecting the bracket and the lamp body.

Power	W mm(inch)	L mm(inch)	H mm(inch)		Maximum mounting height M	Max torque for mounting screws N.M
30/45/60W	245	215	70	2.5	5	20
80/100/120W	286	280	70	3.3	8	20

#### **WARNING**

The external flexible cable or cord of this luminaire cannot be replaced; if the cord is damaged, the luminaire shall be destroyed.

#### **PACKING**

Item No.	ERS-F30/45/60W-SP	ERS-F80/100/120W-SP
Carton Size (mm)	560X295X250	650X360X290
Qty/CTN	6	6
N.W.(KG)	16.5	20.8
G.W.(KG)	17.5	21.8

#### **Shenzhen ERS Technology**

Factory Add: C209, Baohuasen International Center, Qianjin Second Road, Xixiang Town, Bao'an District, Shenzhen, China Warehouse Add: 25 Meriton Place, Clayton South, VIC 3169

**Tel:** 048 470 3010













